
Introducing Motilal Oswal 5 Year G-Sec FoF

5 Benefits for a bright future



- Low Risk: Backed by the Government of India
- Liquid: Trades like a share on stock exchanges
- Economical: It's passively managed
- Balanced Tenure: Falls in a sweet spot between short & long duration
- Simple: Tracks only one security



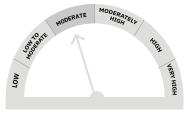
Name of the scheme

Motilal Oswal Nifty 5 year Benchmark G-Sec FOF (Formerly known as Motilal Oswal 5 Year G-sec) (An open ended scheme replicating/ tracking Nifty 5 yr Benchmark G-Sec Index)

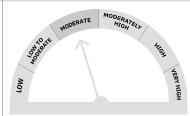
This product is suitable for investors who are seeking*

- Long term capital appreciation
- Return that corresponds to the performance of Motilal Oswal 5 Year G-Sec ETF through investment in its units.

Scheme Riskometer



Benchmark Riskometer Nifty 5 yr Benchmark G-Sec Index



Investors understand that their principal will be at Moderate risk

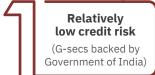
^{*}Investors should consult their financial advisers if in doubt about whether the product is suitable for them.

Motilal Oswal 5 Year G-sec Fund of Fund


About Nifty 5 yr Benchmark G-Sec Index

The Index seeks to measure the performance of the most liquid Government of India bond in the 5 year maturity segment

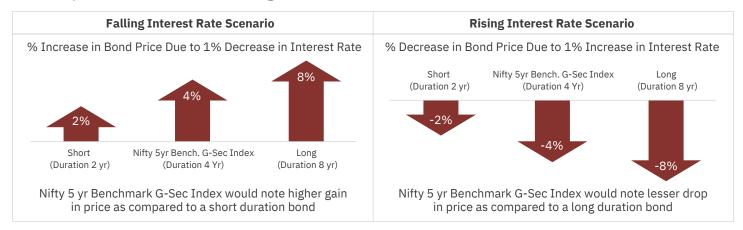
Key Attributes of the FOF



Low Cost (Passively managed hence low cost) Alternative to Fixed Deposits (No Lock-in, Historical outperformance)



Sweet Spot between short and long duration bonds (Illustration)



Index Performance (Annualised)

Period	Returns	Volatility
1 Year	7.7%	1.6%
3 Year	5.4%	2.4%
5 Year	7.0%	3.0%
10 Year	8.3%	2.8%

Index Rolling Return (Annualised)

Description	3 Year	5 Year
Average	8.2%	8.6%
Median	8.4%	8.8%
Min	3.9%	5.4%
Max	12.6%	11.1%

Data Source: Index Values – www.niftyindices.com; Performance Data as of close of 31-Mar-2009 to 28-Mar-2024. Rolling Returns - 250 trading days in a year assumed. Hypothetical performance results may have inherent limitations and no representation is being made that any investor will, or is likely to achieve the performance similar to that shown. The above graph/table is used to explain the concept and is for illustration purpose only. It should not be used for development or implementation of any investment strategy. Past performance may or may not be sustained in future.

Index SIP Returns (SIP Amount of ₹ 10,000/- per month)

Description	1 Year	3 Years	5 Years	7 Years	10 Years
Returns	7.8%	6.2%	6.0%	6.7%	7.3%
Amount Invested	1,20,000	3,60,000	6,00,000	8,40,000	12,00,000
Market Value	1,24,887	3,95,323	6,98,307	10,66,180	17,44,043

Data as of close of 28-Mar-2024. For SIP returns, monthly investment of INR 10,000/- invested on the first business day of every month has been considered. All performance data in INR. Hypothetical performance results may have inherent limitations and no representation is being made that any investor will, or is likely to achieve the performance similar to that shown. The above is for illustration purpose only. The SIP amount, tenure of SIP, expected rate of return are assumed figures for the purpose of explaining the concept of advantages of SIP investments. The actual result may vary from depicted results depending on the scheme selected. It should not be construed to be indicative of scheme performance in any manner. The above are not scheme SIP returns, but simulation of index SIP returns. Past performance may or may not be sustained in future.

About 'Motilal Oswal 5 Year G-sec Fund of Fund



Minimum application amount

Lumpsum and SIP- Rs 500/- and in multiples of Re 1/- thereafter.



Total Expense Ratio

Regular - 0.20% Direct - 0.13% (TER of Underlying 0.24%)



Inception date

6th October 2021



Benchmark

Nifty 5 yr Benchmark G-Sec Index



Investment Objective

The investment objective of the Scheme is to seek returns by investing in units of Motilal Oswal Nifty 5 yr Benchmark G-Sec ETF. However, there can be no assurance or guarantee that the investment objective of the Scheme would be achieved.



Exit Load

Nil



Fund Manager

Mr. Rakesh Shetty



As of March 28, 2024.

Motilal Oswal 5 Year G-sec Fund of Fund

		1 Year	Since Inception		
	CAGR (%) Current Value of Investment of ₹ 10,000		CAGR (%) Current Value of Investment of ₹ 10,000		
Scheme	7.1	10,707 4.7		11,202	
Nifty 5 yr Benchmark G-Sec TR Index	7.7	10,767	5.3	11,353	
NAV (₹) Per Unit (11.2022: as on 28-March-2024)	10.4622		10.0000		

Source/Disclaimer: MOAMC; Data as of 28-Mar-24. The NAV per unit shown in the table is as on the start date of the said period. Past performance may or may not be sustained in the future. Performance is for Regular Plan Growth Option. Different plans have different expense structure. Mr. Rakesh Shetty is the Fund Manager since Nov 22, 2022 and he manages 30 schemes of Motilal Oswal Mutual Fund.

Other Schemes Managed by Fund Manager

Name of Fund Manager: Rakesh Shetty						
	1 Year		3 Year		5 Year	
	Scheme Return (%)	Benchmark Return (%)		Benchmark Return (%)		Benchmark Return (%)
Motilal Oswal S&P BSE Enhanced Value ETF#	91.7	92.9	-	-	-	_
Motilal Oswal S&P BSE Enhanced Value Index Fund#	88.9	92.9	-	-	-	-
Motilal Oswal Nifty 200 Momentum 30 ETF#	69.8	70.5	-	-	-	-
Motilal Oswal Ultra Short Term Fund	6.0	7.8	4.2	6.0	4.4	6.2
Motilal Oswal Liquid Fund	6.7	7.3	5.0	5.5	4.6	5.3
Motilal Oswal Nifty 5 year Benchmark G-Sec ETF (Formerly known as Motilal Oswal 5Year G Sec ETF)	7.3	7.7	5.0	5.4	-	_
Note: Rakesh Shetty manages 30 schemes of Motilal Oswal Mu	tual Fund.	1	1	1	ı	1

Source/Disclaimer: MOAMC, Data as of 28-Mar-24.#Only the Debt component is managed by Rakesh Shetty. Past performance may or may not be sustained in the future. Performance is for Regular Plan Growth Option. Different plans have different expense structure. In case the number of schemes managed by a fund manager is more than six, performance data of top 3 and bottom 3 schemes managed by fund manager has been provided herein. Period for which scheme's performance has been provided is computed basis last day of the month-end preceding the date of advertisement.

