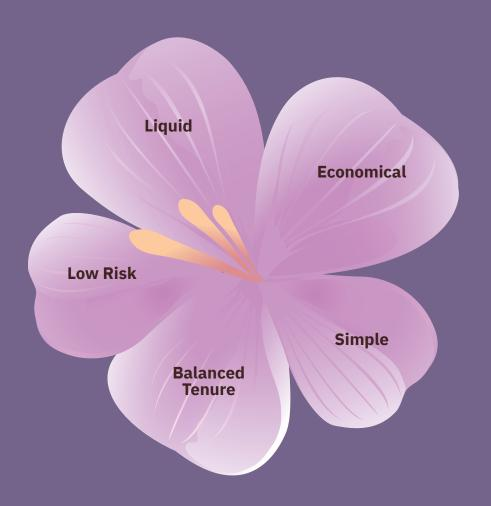
Introducing Motilal Oswal Nifty 5 year Benchmark G-Sec ETF

5 Benefits for a bright future



- Low Risk: Backed by the Government of India
- Liquid: Trades like a share on stock exchanges
- Economical: It's passively managed
- Balanced Tenure: Falls in a sweet spot between short & long duration
- Simple: Tracks only one security



Name of the scheme Motilal Oswal Nifty 5 year Benchmark G-Sec ETF (An open ended scheme replicating/tracking Nifty 5 yr Benchmark G-Sec Index) This product is suitable for investors who are seeking* Return that corresponds generally to the performance of the Nifty 5 yr Benchmark G - Sec Index, subject to tracking error. Investment in securities of Nifty 5 yr Benchmark G-Sec Index Investors understand that their principal will be at Moderate risk

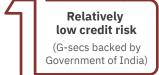
^{*}Investors should consult their financial advisers if in doubt about whether the product is suitable for them.

Motilal Oswal Nifty 5 year Benchmark G-Sec ETF

About Nifty 5 yr Benchmark G-sec Index

The Index seeks to measure the performance of the most liquid Government of India bond in the 5 year maturity segment

Key Attributes of the ETF

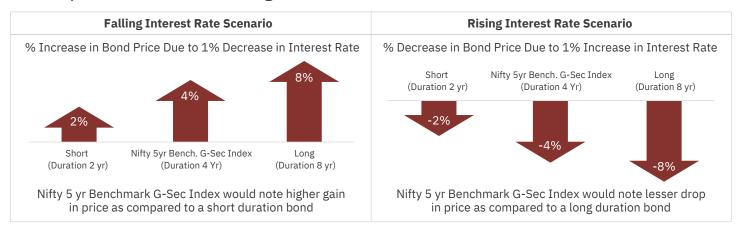


Low Cost (Passively managed hence low cost)

Alternative to **Fixed Deposits** No Lock-in, Indexation Benefit, Historical outperformance)



Sweet Spot between short and long duration bonds (Illustration)



Index Performance (Annualised)

Period	Returns	Volatility
1 Year	2.5%	3.2%
3 Year	5.0%	3.4%
5 Year	7.3%	3.2%
10 Year	7.9%	3.4%

Index Rolling Return (Annualised)

Description	3 Year	5 Year
Average	8.5%	8.7%
Median	8.6%	8.9%
Min	3.9%	5.4%
Max	12.6%	11.1%

Data Source: Index Values - www.niftyindices.com; Performance Data as of close of 29-Feb-2008 to 28-Feb-2023. Rolling Returns - 250 trading days in a year assumed. Hypothetical performance results may have inherent limitations and no representation is being made that any investor will, or is likely to achieve the performance similar to that shown. The above graph/table is used to explain the concept and is for illustration purpose only. It should not be used for development or implementation of any investment strategy. Past performance may or may not be sustained in future.

Index SIP Returns (SIP Amount of ₹ 10,000/- per month)

Description	1 Year	3 Years	5 Years	7 Years	10 Years
Returns	4.1%	3.6%	5.8%	6.4%	7.3%
Amount Invested	1,20,000	3,60,000	6,00,000	8,40,000	12,00,000
Market Value	1,22,636	3,80,137	6,93,692	10,53,332	17,44,118

Data as of close of 28-Feb-2023. For SIP returns, monthly investment of INR 10,000/- invested on the first business day of every month has been considered. All performance data in INR. Hypothetical performance results may have inherent limitations and no representation is being made that any investor will, or is likely to achieve the performance similar to that shown. The above is for illustration purpose only. The SIP amount, tenure of SIP, expected rate of return are assumed figures for the purpose of explaining the concept of advantages of SIP investments. The actual result may vary from depicted results depending on the scheme selected. It should not be construed to be indicative of scheme performance in any manner. The above are not scheme SIP returns, but simulation of index SIP returns. Past performance may or may not be sustained in future.

About Motilal Oswal Nifty 5 year Benchmark G-Sec ETF



Minimum Application lot size

NSE/BSE - Investors can buy/sell units of the Scheme in round lot of 1 unit and multiples thereof

Directly with Mutual Fund: The Scheme offers units for subscription/redemption directly with the Mutual Fund in creation unit size of 20,000 units (*approx. amount of basket is INR 950,000/-)



Benchmark

Nifty 5 yr Benchmark G-Sec Index



Inception date

10th December 2020



Total Expense Ratio

Regular - 0.15%



Investment Objective

The Scheme seeks investment return that closely corresponds (before fees and expenses) total returns of the securities as represented by the Nifty 5 yr Benchmark G-Sec Index (Underlying Index), subject to tracking error. However, there can be no assurance or guarantee that the investment objective of the scheme would be achieved



Exit Load

Nil



Fund Manager

Mr. Rakesh Shetty



Motilal Oswal Nifty 5 year Benchmark G-Sec ETF

		1 Year	Since Inception		
	CAGR (%) Current Value of Investment of ₹ 10,000		CAGR (%) Current Value of Investment of ₹ 10,00		
Scheme	1.9	1.9 10,193 2.6		10,584	
Nifty 5 yr Benchmark G-sec TR Index	2.5	10,250	2.9	10,666	
NAV (₹) Per Unit (50.4375: as on 28-February-2023)	49.4846		47.6547		

Source/Disclaimer: MOAMC; Data as of 28-Feb-23. The NAV per unit shown in the table is as on the start date of the said period. Past performance may or may not be sustained in the future. Performance is for Regular Plan Growth Option. Different plans have different expense structure. Mr. Rakesh Shetty is the Fund Manager since Nov 22, 2022 and he manages 29 schemes of Motilal Oswal Mutual Fund.

Other Schemes Managed by Fund Manager

Name of Fund Manager: Rakesh Shetty						
	1 Year		3 Year		5 Year	
	Scheme Return (%)	Benchmark Return (%)		Benchmark Return (%)		Benchmark Return (%)
Motilal Oswal Midcap Fund#	16.6	8.3	22.3	23.1	14.8	11.8
Motilal Oswal Large and Midcap Fund#	7.3	4.9	16.2	19.6	-	-
Motilal Oswal MSCI EAFE Top 100 Select Index Fund#	7.2	6.8	-	-	-	-
Motilal Oswal Nifty 200 Momentum 30 Index Fund#	-7.7	-6.4	_	-	-	-
Motilal Oswal Nifty 200 Momentum 30 ETF#	-6.9	-6.4	-	-	-	-
Motilal Oswal NASDAQ 100 Fund of Fund#	-6.2	-5.8	17.0	19.2	-	-
Note: Rakesh Shetty manages 29 schemes of Motilal Oswal Mut	ual Fund.		ı		ı	

Source/Disclaimer: MOAMC, Data as of 28-Feb-23.#Only the Debt component is managed by Rakesh Shetty. Past performance may or may not be sustained in the future. Performance is for Regular Plan Growth Option. Different plans have different expense structure. In case the number of schemes managed by a fund manager is more than six, performance data of top 3 and bottom 3 schemes managed by fund manager has been provided herein. Period for which scheme's performance has been provided is computed basis last day of the month-end preceding the date of advertisement.

