"Buy Right: Sit Tight" now in seven different colors

Motilal Oswal Focused 25 Fund (MOF25)

Invests in enduring wealth creators

Motilal Oswal Midcap 30 Fund (MOF30)

Invests in emerging wealth creators

Motilal Oswal Multicap 35 Fund (MOF35) Invests in emerging and enduring wealth creators

Motilal Oswal Long Term Equity Fund (MOFLTE)

Lock in fund that invests in wealth creators plus Saves Tax

Motilal Oswal Large and Midcap Fund (MOFLM)

Invests primarily Large and Midcap Stocks

Motilal Oswal Dynamic Fund (MOFDYNAMIC)

A fund that changes its action based on market conditions

Motilal Oswal Equity Hybrid Fund (MOFEH)

Aggressive Hybrid Fund

Focused Portfolio

Low Churn Portfolio

QGLP Stocks

Invest now to add colors to your portfolio

Toll free number: 81086 22222 or 022-4054 8002 | Visit: www.motilaloswalmf.com

THINK EQUITY
THINK MOTILAL OSWAL





Our Investment Philosophy

The recommended way to create Wealth from equity-'Buy Right: Sit Tight'

At Motilal Oswal Asset Management Company (MOAMC), our investment philosophy and investing style is centered on 'Buy Right: Sit Tight' principle. 'Buy Right' means buying quality companies at a reasonable price and 'Sit Tight' means staying invested in them for a longer time to realise the full growth potential of the stocks.

Buy Right Stock Characteristics

OGLP

- 'Q'uality denotes quality of the business and management
- 'G'rowth denotes growth in earnings and sustained RoE
- 'L'ongevity denotes longevity of the competitive advantage or economic moat of the business
- 'P'rice denotes our approach of buying a good business for a fair price rather than buying a fair business for a good price

Sit Tight Approach

- Buy and Hold: We are strictly buy and hold investors and believe that picking the right business needs skill and holding onto these businesses to enable our investors to benefit from the entire growth cycle needs even more skill.
- Focus: Our portfolios are high conviction portfolios with 25 to 30 stocks being our ideal number. We believe in adequate diversification but over-diversification results in diluting returns for our investors and adding market risk

Benefits of our Equity Mutual Fund Schemes

Low Churn

- ► Higher portfolio churn can increase the fund expenses disproportionately affecting the returns of the fund directly
- Frequent churn may not let you reap the full growth potential of the stocks leading to poor returns
- Hence we research extensively before we buy any stock and hold onto them for years to reap the full growth potential

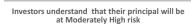
High Conviction

- ▼ Too many stocks become unmanageable for the fund managers
- Over-diversified portfolio takes away the potential of quality stocks
- Risk comes from not knowing the stocks hence diversification beyond ones control can increase the risk
- Hence we believe in adequate diversification with less number of stocks in our portfolio

Scheme details

	MOF25	MOF30	MOF35	MOFDYNAMIC	MOFEH	MOFLM	MOFLTE
Type of Scheme:	An open ended equity scheme investing in maximum 25 stocks intending to focus on Large Cap stocks	Mid cap fund an open ended equity scheme predominantly investing in mid cap stocks	Multicap fund an open ended equity scheme investing across large cap, mid cap, small cap stocks	An open ended dynamic asset allocation fund	An open ended hybrid scheme investing predominantly in equity and equity related instruments	scheme investing in both	An open ended equity linked saving scheme with a statutory lock in of 3 years and tax benefit
Investment Objective:	The investment objective of the Scheme is to achieve long term capital appreciation by investing in up to 25 companies with long term sustainable competitive advantage and growth potential.	The investment objective of the Scheme is to achieve long term capital appreciation by investing in a maximum of 3q u a lity mid - cap companies having long-term competitive advantages and potential for growth.	The investment objective of the Scheme is to achieve long term capital appreciation by primarily investing in a maximum of 35 equity & equity related instruments across sectors and market-capitalization levels.	The investment objective is to generate long term capital appreciation by investing in equity and equity related instruments including equity derivatives, debt, money market instruments and units issued by REITs and InvITs.	The investment objective is to generate equity linked returns by investing in a combined portfolio of equity and equity related instruments, debt, money market instruments and units issued by Real Estate Investment Trust (REITs) and Infrastructure Investment Trust (InvITs).	to provide medium to long- term capital appreciation by	The investment objective of the Scheme is to generate long-term capital appreciation from a diversified portfolio of predominantly equity and equity related instruments.
	Howe	ver, there can be no	assurance or guaran	ntee that the investment	objective of the Schen	ne would be achieve	d.
Benchmark:	Nifty 50 TRI	Nifty Midcap 100 TRI	Nifty 500 TRI	CRISIL Hybrid 35 + 65 - Aggressive	CRISIL Hybrid 35 + 65 - Aggressive	NIFTY Large Midcap 250 TRI	Nifty 500 TRI
Category:	Focused Fund intending to invest in large cap stocks	Midcap Fund	Multicap Fund	Dynamic Asset Allocation	Aggressive Hybrid Fund	Large and Midcap Fund	ELSS
Entry:				Nil			
Exit load:	1% - If redeemed on or before 15 days from the date of allotment. Nil - If redeemed after 15 days from the date of allotment. A switch-out or a withdrawal shall also be subjected to the Exit Load like any Redemption. No Exit Load applies for switch between MOF25, MOF30, MOF35, MOFEH & MOFDYNAMIC. No Load for switch between Options within the Scheme				Nil		
Plans:	Regular Plan and Direct Plan						
Options (Under each plan):	Dividend (Payout and Reinvestment) and Growth				Dividend (Payout) and Growth		
Application Amount:	Minimum Rs. 500/- and in multiples of Re. 1/- thereafter. Additional Rs. 500/- and in multiples of Re. 1/-thereafter.			Rs. 500/- and in multiples of Rs. 500/-thereafter			
Minimum Redemption Amount:	Rs. 500/- and in multiples of Re. 1/- thereafter or account balance, whichever is lower.			Rs. 500/- and in multiples of Re.1/- thereafter or the balance in the unit holder's folio, whichever is lower.			
	Weekly SIP 500 and in multiples of Re. 1/- thereafter (Minimum Installment – 12)				Rs. 500/- and in multiples of Rs. 500/- thereafter (Minimum		
Systematic	Fortnight	tly SIP 500 and	in multiples of Re. 1	1/- thereafter (Minimun	n Installment – 12)		Installment – 12) and Rs. 1000/- and in
Investment Plan (SIP):	Monthly	SIP 500 and	in multiples of Re. 1	1/- thereafter (Minimun	n Installment – 12)		multiples of Rs. 500/- thereafter (Minimum Installment – 6)
	Quarterly SIP 1,500 and in multiples of Re. 1/- thereafter (Minimum Installment – 4)			Rs. 2000/- and in multiples of Rs. 500/- thereafter (Minimum Installment – 3)			
	Annual SIP 6,000 and in multiples of Re. 1/- thereafter (Minimum Installment – 1)			Rs. 5000/- and in multiples of Rs. 500/- thereafter (Minimum Installment-1)			
SIP Dates:	Weekly SIP Any day of the week from Monday to Friday						
Jir Dates.	Fortnightl	y SIP 1st -14th	, 7th - 21st and 14th	- 28th			
	Monthly S		of the month except				
	Quarterly			h quarter (i.e. January, Ap	oril, July, October) excep	ot 29th, 30th or 31st	
		Annual SIP Any day or date of his/her preference					
		a non business day, it v of subsequent month		e next business day. Incase	of ambiguity, SIP transac	tion will be processed	

Name of the scheme	This product is suitable for investors who are seeking*
Motilal Oswal Focused 25 Fund (MOF25): An open ended equity scheme investing in maximum 25 stocks intending to focus on Large Cap stocks	Return by investing in upto 25 companies with long term sustainable competitive advantage and growth potential Investment in Equity and equity related instruments subject to overall limit of 25 companies
Motilal Oswal Midcap 30 Fund (MOF30): Mid Cap Fund - An open ended equity scheme predominantly investing in mid cap stocks	Long-term capital growth Investment in equity and equity related instruments in a maximum of 30 quality mid-cap companies having long-term competitive advantages and potential for growth
Motilal Oswal Multicap 35 Fund (MOF35): Multi Cap Fund - An open ended equity scheme investing across large cap, mid cap, small cap stocks	Long-term capital growth Investment in a maximum of 35 equity and equity related instruments across sectors and market-capitalization levels
Motilal Oswal Long Term Equity Fund (MOFLTE): An open ended equity linked saving scheme with a statutory lock in of 3 years and tax benefit	 Long-term capital growth Investment predominantly in equity and equity related instruments;
Motilal Oswal Dynamic Fund (MOFDYNAMIC): An open ended dynamic asset allocation fund	Long term capital appreciation investment in equity, derivatives and debt instruments
Motilal Oswal Equity Hybrid Fund (MOFEH): An open ended hybrid scheme investing predominantly in equity and equity related instruments	 Long-term capital appreciation by generating equity linked returns Investment predominantly in equity and equity related instruments;
Motilal Oswal Large and Midcap Fund (MOFLM): An open ended equity scheme investing in both large cap and mid cap stocks	 Long term capital appreciation Investment predominantly in equity and equity related instruments of large and midcap stocks

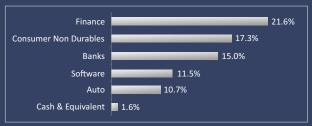


Riskometer

^{*}Investors should consult their financial advisers if in doubt about whether the product is suitable for them.

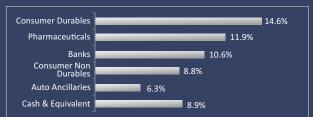
Top 5 Sector Allocation & Top 5 Holdings

Motilal Oswal Multicap 35 Fund



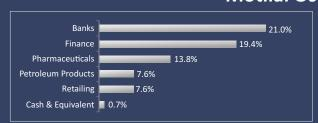
Sr. No.	Name of Company	% to Net Assets
1	HDFC Bank Ltd.	8.7
2	HDFC Life Insurance Company Ltd.	8.0
3	Reliance Industries Ltd.	6.3
4	Bharti Airtel Ltd.	5.8
5	Infosys Ltd.	5.8

Motilal Oswal Midcap 30 Fund



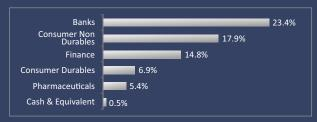
Sr. No.	Name of Company	% to Net Assets
1	Crompton Greaves Consumer Electricals Ltd.	8.3
2	Abbott India Ltd.	6.1
3	Ipca Laboratories Ltd.	5.8
4	Endurance Technologies Ltd.	5.3
5	Larsen & Toubro Infotech Ltd.	5.3

Motilal Oswal Focused 25 Fund



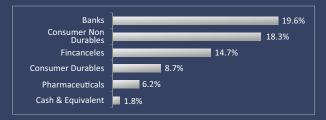
Sr. No.	Name of Company	% to Net Assets
1	HDFC Bank Ltd.	8.9
2	Kotak Mahindra Bank Ltd.	7.8
3	Reliance Industries Ltd.	7.6
4	Avenue Supermarts Ltd.	7.6
5	HDFC Life Insurance Company Ltd.	7.4

Motilal Oswal Long Term Equity Fund



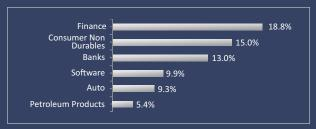
Sr. No.	Name of Company	% to Net Assets
1	HDFC Bank Ltd.	8.1
2	ICICI Bank Ltd.	7.7
3	Hindustan Unilever Ltd.	7.1
4	United Breweries Ltd.	5.7
5	Torrent Pharmaceuticals Ltd.	5.4

Motilal Oswal Large and Midcap Fund



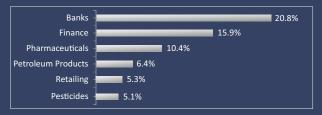
Sr. No.	Name of Company	% to Net Assets
1	Hindustan Unilever Ltd.	8.5
2	HDFC Bank Ltd.	7.3
3	ICICI Bank Ltd.	7.2
4	Torrent Pharmaceuticals Ltd.	6.2
5	Max Financial Services Ltd.	6.0

Motilal Oswal Dynamic Fund



Sr. No.	Name of Instrument	% to Net Assets
1.	Equity	82.9
2.	Bonds and NCDs	7.8
3.	Fixed Deposit	Nil
4.	Derivatives	Nil
5.	Money Market Instrument (CD,CBLO & Treasury Bill)	6.9
6.	Cash & Cash Equivalents	2.3
	Total	100.00

Motilal Oswal Equity Hybrid Fund



Sr. No.	Name of Instrument	% to Net Assets
1.	Equity	78.2
2.	Bonds and NCDs	16.70
3.	Treasury Bills/Certificate of Deposit	3.2
4.	CBLO / Reverse Repo Investments	1.4
5.	Cash & Cash Equivalents	0.6
	Total	100.00