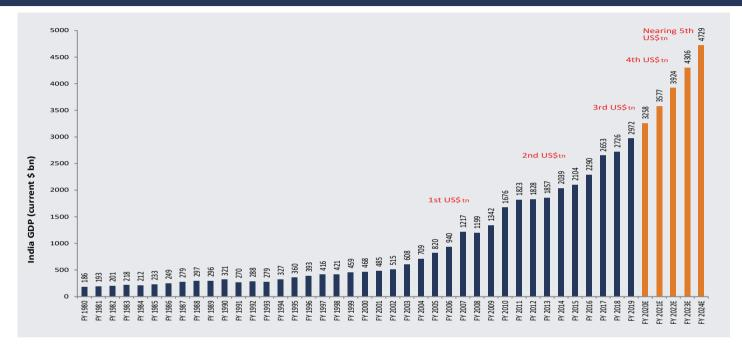
# INVEST IN TODAY'S AND TOMORROW'S LEADERS

Motilal Oswal Large and Midcap Fund



THINK EQUITY
THINK MOTILAL OSWAL



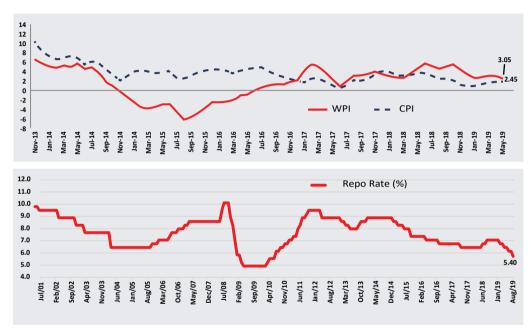


- According to World Bank data, India has now become the world's sixth-largest economy
- India is one of the fastest growing among major economies

#### Source: statisticstimes.com

Past performance may or may not sustain and does not guarantee future performance

Note - Above forward looking statements are based on external current views and assumptions and involve known and unknown risks and uncertainties that could affect actual results. Investments are subject to market risk.



- Past monetary easing cycles indicate that transmission takes
   3-12 months to start reducing the cost of borrowing
- Recently, deposits rate has started coming down (total down by 30bps), average lending rate has also come down by 35bps.

WPI - Wholesale Price Index; CPI - Consumer Price Index

Source: Bloomberg, Spark Capital

The above graph is used to explain the concept and is for illustration purpose only and should not be used for development or implementation of an investment strategy. Past performance may or may not be sustained in future.

#### Understanding what led to the fall in demand

- Crude price rise to \$85
- CAD widened (>2.7% of GDP) and fiscal deficit deteriorated
- Currency depreciated to INR 72 per USD, to support currency, RBI sold USD
- Liquidity concerns alongwith IL&FS and other corporate defaults
- GST impact
- Pressure on fiscal
- Consumption demand slowdown

#### What is improving incrementally now?

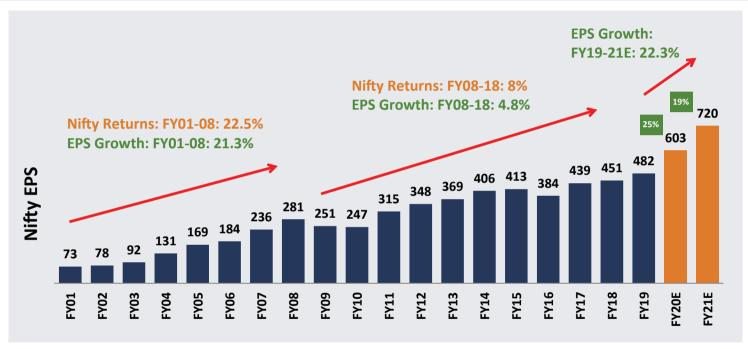
- Crude price corrected back to \$60-65 range
- RBI infused liquidity
- Repo rate cuts by RBI getting transmitted to deposit and lending rates
- Good Monsoon in 2019
- Central government has accelerated spending from Jul'19
- Recent steps taken by the government to boost growth

Source: MOAMC Internal Analysis and Spark Capital

# **Government is Listening**

- Corporate tax rates cut from 30% to 22% (plus surcharge)
- 15% tax rate for new domestic manufacturing companies incorporated after 1st October 2019
- Reversal of enhanced surcharge on equity capital gains
- Bank Recapitalisation: Upfront Rs 70,000 crs released to banks to improve lending
- Funds worth Rs. 20,000 crs for incomplete real estate projects to help completion of about 3.5 lakh units in affordable and middle income segments
- No tax will be levied on public buyback of shares announced prior to 5th July 2019
- For SMEs, GST refunds to be fastracked

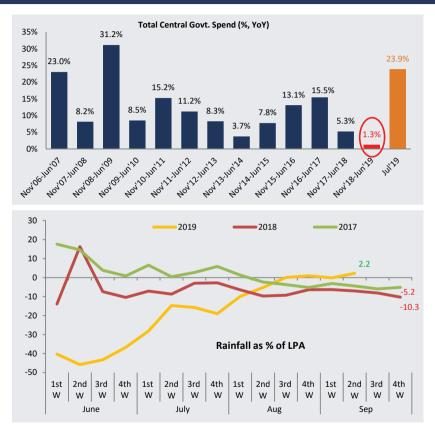
Note that the above statement is based on the announcement of the Finance Minister and would be subject to provisions of final Finance Act.



In the long run, the markets always follow the earnings pattern. For FY19-21, Nifty EPS is estimated to grow at 22.3% CAGR, which gives scope for markets to catch up.

Source: Motilal Oswal Research India Strategy September 2019

The statements made herein may include statements of future expectations and other forward-looking statements that are based on our current views and assumptions and involve known and unknown risks and uncertainties that could cause actual results, performance or events to differ materially from those expressed or implied in such statements. Past performance may or may not be sustained in future.



Central Govt. expenditure picked up from Jul'19

Good rainfall bodes well for the kharif and upcoming rabi crops

Source: RBI, Spark Capital Research; Data as on Sep 2019

The above graph is used to explain the concept and is for illustration purpose only and should not used for development or implementation of an investment strategy. Past performance may or may not be sustained in future.

# **Lower Commodity Prices - To Improve Corporate Margins**

|           |                      | Units     | Current  | 3М     | 6M     | 12M    |
|-----------|----------------------|-----------|----------|--------|--------|--------|
|           | Coal                 | Rs/tonne  | 5,197    | -8.8%  | -23.9% | -32.0% |
|           | Petcoke              | Rs/MT     | 6,730    | -20.2% | -13.3% | -22.3% |
|           | RLNG Oil Linked      | (Rs./SCM) | 20       | -3.7%  | 5.6%   | -21.2% |
|           | Crude oil (Brent)    | Rs/BBL    | 4,322    | -3.7%  | 5.6%   | -21.2% |
| . <u></u> | Steel                | Rs/MT     | 39,864   | -6.2%  | -1.6%  | -17.3% |
| Non-Agri  | Aluminium            | Rs/MT     | 1,23,315 | -0.1%  | -9.7%  | -17.2% |
| <u>6</u>  | ZINC                 | Rs/MT     | 1,58,198 | -14.8% | -14.6% | -9.3%  |
| 2         | VAM                  | Rs/MT     | 1,12,733 | 2.8%   | -1.6%  | -9.2%  |
|           | Petrol Retail Price  | Rs./litre | 72       | 0.4%   | -1.2%  | -8.3%  |
|           | Diesel Retail Price  | Rs./litre | 65       | -1.9%  | -3.6%  | -7.1%  |
|           | Palm Oil             | Rs/qtl    | 6,250    | 6.8%   | 4.2%   | -6.4%  |
|           | Copper               | Rs./MT    | 4,04,488 | 0.1%   | -6.9%  | -4.4%  |
|           | Lead                 | Rs/MT     | 1,43,966 | 15.3%  | 5.3%   | -1.3%  |
|           | Titanium Dioxide NNS | Rs./kgs   | 265      | -2.6%  | -5.4%  | 0.8%   |
|           | Gold                 | Rs./10gm  | 39,720   | 19.7%  | 26.2%  | 26.7%  |
|           | Iron Ore             | Rs/MT     | 6,277    | -8.6%  | 39.1%  | 42.9%  |

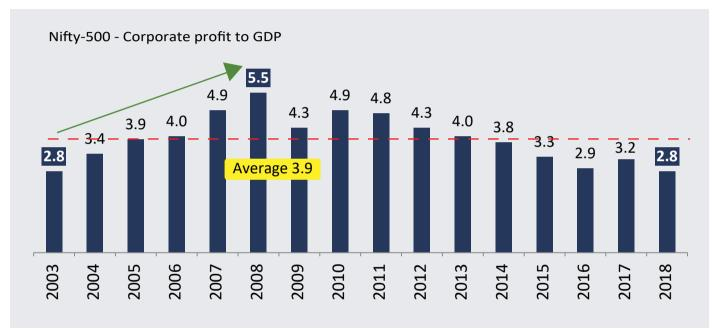
Around 5-30% decline in non-agri commodity prices in the last 12 months

Source: Spark Capital Research; Data as on Sep 2019

The sectors mentioned herein are for general and comparison purpose only and not a complete disclosure of every material fact. It should not be construed as investment advice to any party. Past performance may or may not be sustained in future.

# **Attractive Valuations: Corporate Profit to GDP**

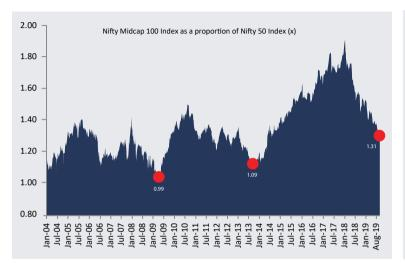
India's corporate profit to GDP ratio for the Nifty-500 has declined from 5.5% to 2.8% - a 15 year low

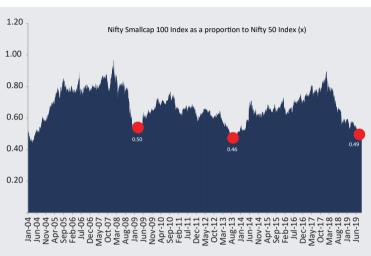


Source: MOFSL Report

The above graph is used to explain the concept and is for illustration purpose only and should not used for development or implementation of an investment strategy. Past performance may or may not be sustained in future.

# **Attractive Valuations: Mid and Smallcap**





- Ratio chart showing Nifty Midcap 100 divided by Nifty 50 and Nifty Smallcap 100 divided by Nifty 50
- For Midcap there has been sharp correction to 1.31x from the peak of 1.9x levels
- For Smallcap the ratio bottoms at ~0.5x and tops at 1x. Currently the ratio is at the bottom end of the range

Source: Bloomberg; Data as on Sep 2019



Category has 24 Funds with AuM of ~50,000 crs vs Multicap category has 33 funds with AuM of ~1.35 Lac Crs

Source: AMFI

# What is Large & Midcap

- The Large & Midcap category was created in 2018 due to SEBI recategorization where the category invests minimum 35% in each large and midcaps
- Current inhouse asset allocation will be 50% weightage in largecap (top 100 stocks) and 50% weightage in midcap (next 150 stocks)



The above is the current in-house asset allocation and subject to change as per product construct and Fund managers discretion subject to the limits as specified in the Scheme Information Document.

# **Largecaps**

- Bluechip companies
- Market leaders in the segment
- Established track record

# **Midcaps**

- Emerging Businesses
- Above average growth profile
- Improved management and capital allocation

# Large and Midcaps

 An optimal mix of Large Caps and Mid Caps which can deliver high growth with lower volatility

Stability of Largecaps

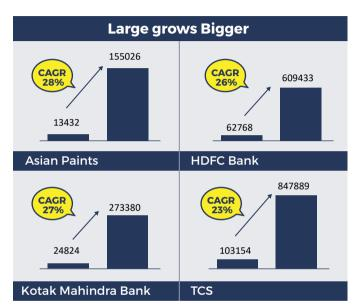


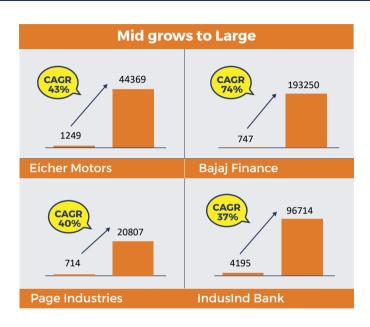
Growth potential of Midcaps



Better risk adjusted returns

# **Growth across Market Capitalisation**



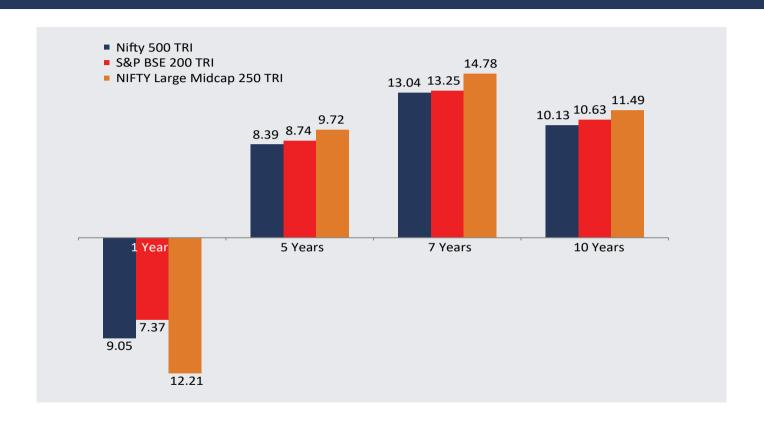


The ultimate objective of all investors is to profit from expansion in the value of their stocks, i.e. higher stock price and market capitalization. The growth can be both in Largecap and Midcap wherein the large companies get better and bigger and midcap companies appreciate into large cap stocks.

The scrip mentioned herein are for general and comparison purpose only and not a complete disclosure of every material fact. It should not be construed as investment advice to any party. Source: Capitaline and internal analysis; Data as on 31st Aug 2019; Market cap is in Crores The scrips may or may not be part of our portfolio/strategy/scheme. Past performance may or may not be sustained in the future

<sup>\*</sup>Market Cap change in the last 10 years (₹ in crores)

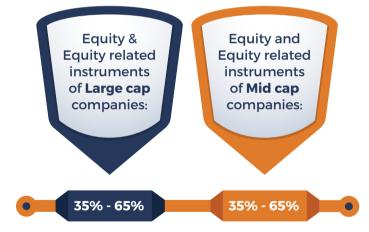
# **Large Midcap vs Multicap**



The above graph has used Nifty LargeMidcap 250 TRI to illustrate 50%-50% allocation to Largecap and Midcap

Data as on 31st Aug 2019; Source: MFI explorer and internal analysis Past performance may or may not be sustained in the future.

- The investment objective is to provide medium to long-term capital appreciation by investing primarily in Large and Midcap stocks. However, there can be no assurance or guarantee that the investment objective of the Scheme would be achieved
- High conviction ideas with improved risk-adjusted return characteristics
- Bottom-up stock selection
- Investment Horizon: Medium to Long Term



- Equity and Equity related instruments of other than above: 0% - 30%
- Units of liquid/ debt schemes, Debt, Money Market Instruments, G-Secs, Cash and Cash at call, etc: 0% - 30%
- Units issued by REITs and InvITs: 0% -10%

At Motilal Oswal Asset Management Company (MOAMC), our investment philosophy is centered on 'Buy Right: Sit Tight' principle.

### **Buy Right**

- 'Q'uality denotes quality of the business and management
- 'G'rowth denotes growth in earnings and sustained RoE
- 'L'ongevity denotes longevity of the competitive advantage or economic moat of the business
- 'P'rice denotes our approach of buying a good business for a fair price rather than buying a fair business for a good price

# Sit Tight

- Buy and Hold: We are strictly buy and hold investors and believe that picking the right business needs skill and holding onto these businesses to enable our investors to benefit from the entire growth cycle needs even more skill.
- Focus: Our portfolios are high conviction portfolios of around 25 stocks being our ideal number. We believe in adequate diversification as over-diversification results in diluting returns for our investors and adding market risk



#Can change as per fund managers discretion subject to the limits as specified in the Scheme Information Document.

#### Type of Scheme

 Large and Midcap Fund - An open ended equity scheme investing in both large cap and mid cap stocks

#### Scheme Category

Large and Midcap Fund

#### Investment Objective

 The investment objective is to provide medium to long-term capital appreciation by investing primarily in Large and Midcap stocks. However, there can be no assurance or guarantee that the investment objective of the Scheme would be achieved

#### Benchmark

BSE 200 TRI

#### Entry/Exit Load

Entry: Nil

Exit: 1% - If redeemed on or before 15 days from the date of allotment. Nil - If redeemed after 15 days from the date of allotment. A switch-out or a withdrawal shall also be subjected to the Exit Load like any Redemption. No Exit Load applies for switch between MOF25, MOF30, MOF35, MOFEH & MOFDYNAMIC. No Load for switch between Options within the Scheme. Further, it is clarified that there will be no exit load charged on a switch-out from Regular to Direct plan within the same scheme. No Load shall be imposed for switching between Options within the Scheme.

#### Plans

Regular Plan and Direct Plan

#### Options (Under each plan)

Dividend (Payout and Reinvestment) and Growth

#### Minimum Application Amount

Rs. 500/- and in multiples of Re. 1/- thereafter

#### Additional Application Amount

Rs. 500/- and in multiples of Re. 1/- thereafter

#### Systematic Investment Plan (SIP)

Rs. 500/- and in multiples of Re. 1/- thereafter

Weekly SIP Fortnightly SIP Monthly SIP

 Rs. 500 and in multiples of Re.1/- thereafter (Minimum Installment - 12)

#### Quarterly SIP

 Rs. 1,500 and in multiples of Re.1/- thereafter (Minimum Installment - 4)

#### Annual SIP

 Rs. 6,000 and in multiples of Re. 1/- thereafter (Minimum Installment - 1)

The Dates of Auto Debit Facility shall be on the 1st, 7th, 14th ,21st or 28th of every month.

#### Minimum Redemption Amount

Rs. 500/- and in multiples of Re. 1/- thereafter or account balance, whichever is lower.

| Name of the Scheme   | This product is suitable for investors who are seeking*  |  |
|--|--|--|
| Motilal Oswal Large and<br>Midcap Fund (MOFLM)   | Long term capital appreciation   | Riskometer  Moderate  Moderate  Moderate   |
| (Large and Midcap Fund<br>- An open ended equity<br>scheme investing in both<br>large cap and mid cap<br>stocks) | • Investment predominantly in equity<br>and equity related instruments of<br>large and midcap stocks | Low High Investors understand that their principal will be at Moderately High ri |

<sup>\*</sup>Investors should consult their financial advisers if in doubt about whether the product is suitable for them.



Aditya Khemani (Fund Manager)

#### **For Equity Component**

- Mr. Aditya has overall 14 years of experience in the Indian equity markets as an
  investment professional, out of which the last 10 have been in the role of a
  portfolio manager. Prior to joining Motilal Oswal Asset Management Company
  Ltd., He was associated with HSBC AMC for over 10 years. Further, he has also
  worked in esteemed organizations like SBI Mutual Fund, ICICI Prudential AMC
  and Morgan Stanley Advantage Services.
- He completed his MBA (Finance) from Indian Institute of Management Lucknow and Bachelor of Commerce from St. Xaviers College, Kolkata.
- He also manages Motilal Oswal Long Term Equity Fund

#### **For Debt Component**

- Abhiroop Mukherjee: He is a B.com (H), MBA with over 10 years of experience in trading Fixed Income Securities viz. G-secs, T-bills, Corporate Bonds CP, CD, etc. He has earlier worked with PNB GILTS LTD. as a WDM Dealer for the period 2007-2011
- Funds Managed: Motilal Oswal Ultra Short Term Fund and Motilal Oswal Liquid Fund. He is also the Fund manager for the debt component of Motilal Oswal Focused 25 Fund, Motilal Oswal Midcap 30 Fund, Motilal Oswal Multicap 35 Fund, Motilal Oswal Dynamic Fund, Motilal Oswal Hybrid Fund and Motilal Oswal Long Term Equity Fund.

This presentation has been prepared and issued on the basis of internal data, publicly available information and other sources believed to be reliable. The information contained in this document is for general purposes only and not a complete disclosure of every material fact and terms and conditions and features of Motilal Oswal Large and Midcap Fund. The information / data herein alone is not sufficient and shouldn't be used for the development or implementation of an investment strategy. It should not be construed as investment advice to any party. All opinions, figures, charts/graphs, estimates and data included in this presentation are as on date and are subject to change without notice. While utmost care has been exercised while preparing this document. Motifal Oswal Asset Management Company Limited does not warrant the completeness or accuracy of the information and disclaims all liabilities, losses and damages arising out of the use of this information. The statements contained herein may include statements of future expectations and other forward-looking statements that are based on our current views and assumptions and involve known and unknown risks and uncertainties that could cause actual results, performance or events to differ materially from those expressed or implied in such statements. Readers shall be fully responsible/liable for any decision taken on the basis of this presentation. No part of this document may be duplicated in whole or in part in any form and/or redistributed without prior written consent of the Motilal Oswal Mutual Fund/Motilal Oswal Asset Management Company Limited. Readers should before investing in the Scheme make their own investigation and seek appropriate professional advice. Past performance of the Sponsor / AMC / Mutual Fund and its affiliates does not indicate the future performance of the scheme and may not provide a basis of comparison with other investments. Please Read Scheme Information Document (SID) and Statement of Additional Information (SAI) carefully before investing.

Scheme Specific Risk Factors: In line with its investment objective, the scheme will be required to maintain a minimum exposure of 35% each to both the large cap and the mid cap market segments at all times regardless of the prevailing market conditions/outlook for these market cap segments. The Scheme is subject to the principal risks described below. Some or all of these risks may adversely affect Scheme's NAV, yield, return and/or its ability to meet its objectives.

Statutory Details: Constitution: Motilal Oswal Mutual Fund has been set up as a trust under the Indian Trust Act, 1882.

**Trustee**: Motilal Oswal Trustee Company Ltd. **Investment Manager**: Motilal Oswal Asset Management Company Ltd. (CIN: U67120MH2008PLC188186) **Sponsor**: Motilal Oswal Financial Services Ltd.

Mutual Fund investments are subject to market risks, read all scheme related documents carefully.

Call: 81086 22222 or 022-4054 8002

Email: mfservice@motilaloswal.com

Website: www.motilaloswalmf.com

